
WHEN RECESS IS OVER



A Social Story About Following Directions at the End of Recess



THE Cream City TEXHER

HOW TO USE THIS SOCIAL STORY

- 1) Print the social story pages in color on white cardstock (or paper).
- 2) Laminate and cut out the pages.
- 3) Hole punch the top of the pages, then gather the pages with binder rings.
- 4) Read aloud and discuss the social story with your students.
- 5) Place the social story in your classroom library for repeated exposure.
- 6) Re-read the social story with individuals, as needed.


TEACHER TIPS!

Record a video of you reading the social story. Then, share the video with your students' families. In this way, family members can reinforce the message and use the same language and vocabulary at home.

You might choose to display the social story on your interactive whiteboard as you read, so the pictures are even bigger.

WHEN RECESS IS OVER


A Social Story About Following Directions at the End of Recess

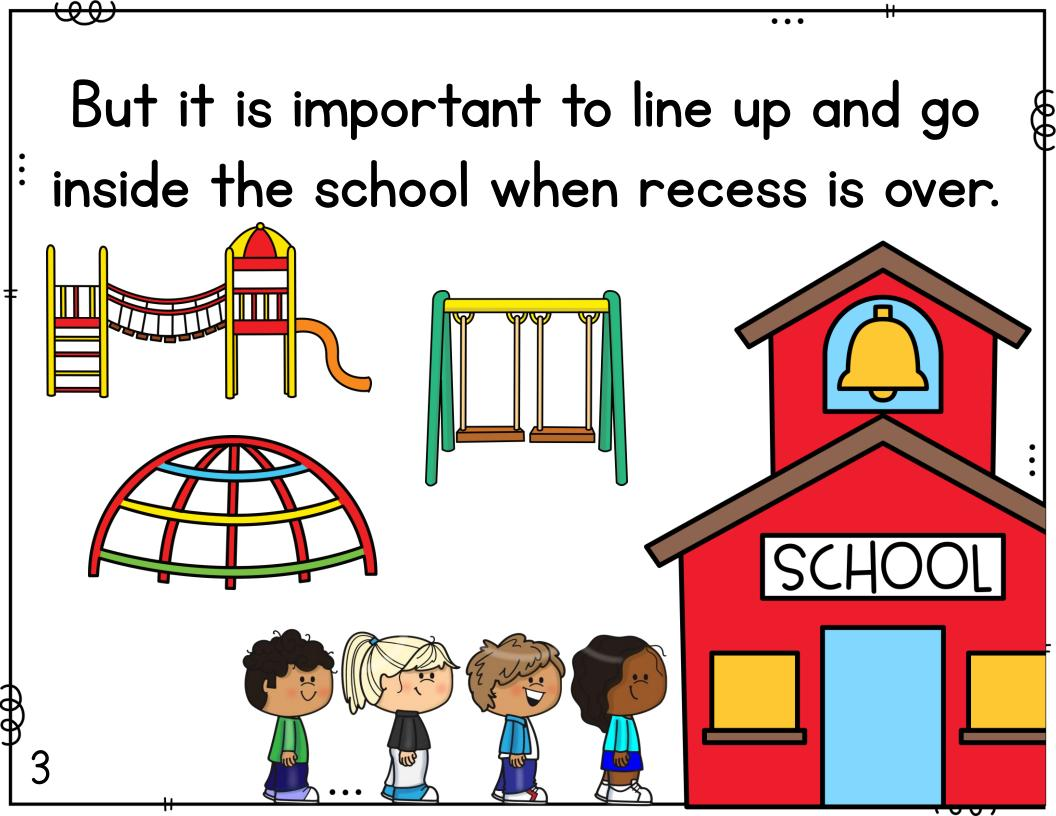


created by Amber Unger for Edutopia



Sometimes we have so much fun that we want to play all day!









This is because we need to stay with our teachers who keep us safe. When we hear the whistle or bell, we should line up at our special spot right away.

When we hear the teachers calling, we should line up at our special spot right away. It's time to line up!


When we see our classmates lining up, we should also line up at our special spot right away.





70







THANK YOU FOR YOUR INTEREST IN THIS PRODUCT!

If you encounter an issue with the product, notice an error, or are in any way experiencing a problem, please contact me. I will be happy to help sort it out.



TERMS OF USE

By downloading this product, you are agreeing that the contents are property of Amber Unger and are licensed to you for classroom and/or personal use as a single user only.

YOU MAY

- Use free and purchased items for your own classroom students and/or your own personal use.
- Reference this product in blog posts, at conferences, professional development, workshops, or other such venues, ONLY if both credit is given to myself as the author, and a link back to my Edutopia blog post (about social stories) is included in the presentation.

YOU MAY NOT:

- Claim this work as your own, alter the files in any way, or remove the copyright and/or watermarks.
- Sell the files or combine them into another product for sale or free.
- Post this document (or any part of it) for sale or free anywhere on the internet.
- Share any part of this document with others through email or by distributing print-out copies. This is strictly forbidden and is a violation of the Terms of Use and law. Instead, please refer your teacher friends to my Edutopia article (about social stories).

Thank you for reaperting the hard work that was put into creating this product for you!



IMAGES AND FONTS IN THIS DOCUMENT ARE LICENSED FROM



























